

# ANSA / META for Fatigue analyses

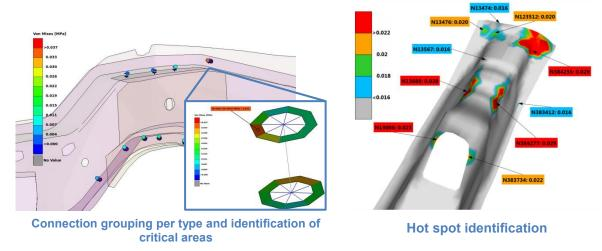
### Introduction

Fatigue analysis as a part of the durability analysis plays an important role during the development of structures. Saving time and resources, CAE has an irreplaceable position in the stages of design and development of new structures. However, as numerous solvers exist, the process of conducting fatigue analysis can hinder obstacles that can affect the quality of the results. BETA CAE Systems, through the ANSA / META pre- and post- processing suite, offers the tools to cover all the multiple solution types required for advanced fatigue analyses.

### ANSA / META for fatigue analyses

Different tools have been developed in ANSA to serve the needs of fatigue analysis modeling for different solvers. This has been accomplished either through keywords, numerous representations for seamwelds, spotwelds and robscans, or integration scripts.

META offers advanced functionality for 2D and 3D post processing, such as identifications of critical points and areas, advanced process automation capabilities (toolbars, scripting) and support for numerous formats of different solvers. It supports the input of results from fatigue solvers either in universal file format of a dataset supported by META (e.g. Nastran, LMS Virtual. Lab, FE Fatigue, etc), or in ASCII column format. Additionally, files from the following fatigue solvers are also supported (FEMFAT, fe-safe, FDynam).



The solutions for each solver are represented below according to the solver.

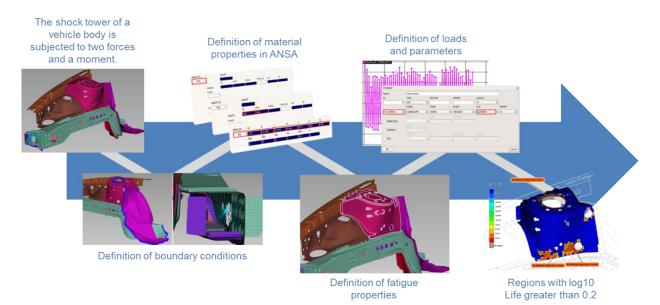
#### BETA CAE Systems International AG

# MSC Nastran embedded Fatigue\*

ANSA offers the functionality to setup fatigue analyses for Nastran Embedded fatigue (NEF) in a single environment. FE analysis as well as fatigue analysis can be set up in one database. META fully supports 2013 and 2014 NEF formats including seamwelds and spotwelds results.

This is accomplished through a robust, yet fast and user friendly process the steps of which are listed below.

- 1. Initial Model Set-up.
- 2. Definition of fatigue material properties.
- 3. Definition of fatigue properties.
- 4. Definition of cyclic fatigue loadings.
- 5. Definition of fatigue parameters.
- 6. Evaluation of results in META.



### **Benefits**

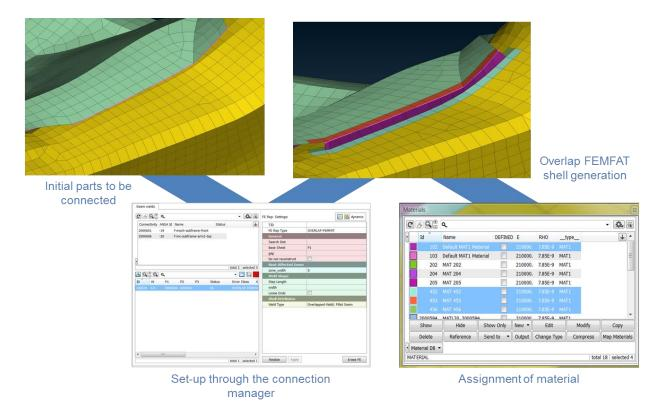
By employing ANSA and META for Nastran fatigue analyses, numerous benefits are realized that greatly facilitate the CAE processes for fatigue analyses including:

- The facilitation of the process as it can be performed in one database.
- The significant time reduction for large fatigue and durability simulations.


- The ability to perform fatigue analysis only in specific part of the model.
- The smaller file sizes.
- A far more transparent fatigue process as a fatigue calculation can be included with every stress run.
- The automation capabilities of META that greatly reduce post- processing time duration.

## **FEMFAT\***

ANSA provides semi and fully automated tools to create a FE-model of structures with seamwelds and spotwelds. The Connection Manager enables complete multiple connection type definitions in a single step. By using it, the user can define directly, ready-to-analyze FE-models which fulfill the definition criteria of FEMFAT in order to assess subsequently the seamweld fatigue calculation. The supported seamwelds are: OVERLAP-WELD, Y-JOINT-WELD, CRIMP-WELD, EDGE-WELD and LASER-WELD, SOLID-WELD. According to each representation, ANSA assigns to the welds and to the HAZs the respective material ids and the local coordinate system labels according to FEMFAT WELD guidelines. (Example OVERLAP WELD).



SOLID-WELD is a detailed volume mesh representation. It is created and controlled as any other seamweld through the Connection Manager. Automatic mesh reconstruction at volume level is performed with local mesh refinement. The Weld shape is fully customizable. That means that users can define the four basic dimensions. A 3d-Preview is also available where the user can modify the shape interactively. Finally, node sets compatible with FEMFAT requirements, are generated automatically.




1) Initial solids to be connected

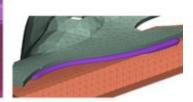
2) Define the dimensions in

Connection

Manager



 Preview to change the shape interactively



 SOLID-WELD generation

The same approach is followed for Spotwelds using the FEMFAT Spot Representation. Using the Connection manager, the user can generate FEMFAT Nuggets having numerous options (diameter of the nugget, definitions of zones, etc). At the same time, ANSA can assign the respective materials according to FEMFAT guidelines.



FEMFAT spotweld representation

#### Benefits

- A variety of settings for all FEMFAT
- representations (width, zones, length, creation of sets, etc) from Connection Manager.
  Automatic generation through the Connection Manager.
- Automatic reconstruction of the mesh during the generation.
- Compatibility with the FEMFAT specifications. (materials, local coordinate system).
- Support of op2 FEMFAT formats in META.

FEMFAT is a registered trademark of Engineering Center Steyr GmbH & Co KG. MSC Nastran Embedded Fatigue is a registered trademark of MSC Software Corporation fe-safe is a registered trademark of Dassault Systèmes Simulia Corp. FEMSITE is a registered trademark of MAGNA STEYR engineering AG & Co KG

# fe-safe\*

Iß

ANSA offers a script that outputs in Verity format the weld shells and heat-affected zones according to weld type (Lap Weld, Y-Weld,Edge-Weld, Crimp-Weld, etc.) in order to serve the needs of weld-fatigue analysis modeling. All the extra options needed (sets, coordinates systems, etc) are generated automatically from the script.

The shape of the resulting weld can be fully controlled through numerous options (Heat Affected Zones, Primary/Offset Row, Offset Distance, Height, etc) from the connection manager.

This script is available in the distribution package of ANSA.

#### Benefits


- The Verity Weld Definition script can be easily utilized during the process of identifying and modeling seamweld, leading to a significant time reduction during the weld fatigue analysis process.
- The automation capabilities of the connection manager as described in FEMFAT.
- Many options for the verity format through the script (Reference Length, Weld symmetry, Linerazitation AEC, Symmetry AEK etc.).
- Support of fe-safe (Abaqus, Ideas, ANSYS format) results in META.

Output seamline connections All	C c Define SEAMWELD_100001_SB Shells Plate Thickness 1 Domain ELEM 100001 SB
Weld domains to export	Start Node 2771440 Element 453
<ul> <li>Primary sheet front (PF)</li> <li>Primary sheet back (PB)</li> <li>Secondary sheet back (SB)</li> </ul>	<pre>Weld Type Open Crack Length 1 Offset from Midsurface 1.07374182e+009 Reference Length 2.5 Weld Line NODE_100001_SB Node 451,493,4395,4704,4745,4751,4804,4841,4848,4937,4995,5022,5034, 5055,5061,2771440,2771441,2771442,2771443,2771444,2771446,2771447, 2771448,2771449,2771450,2771451,2771536,2771600,2771604,2771605,</pre>
Specify additional configuration options	2771606, 2771607, 2771633, 2771634, 2771635, 2771636, 2771637, 2771655
Weld definition file	c End of weld definition c End of weld definition c
OK	C Define SEAMWELD_100001_PF Shells Flate Thickness 1 Domain ELEM 100001_PF Start Node 332 Element 82 Weld Type Open Crack Length 1
The script interface	The generated verity file

physics on screen

# FEMSITE\*

ANSA supports the use of FEMSITE as an external assembler. The FEMSITE is called by ANSA during the realization of connections with the FEMSITE FE-Representation types. Through the Connection manager, the available FEMSITE representations are FEMSITE-SPOTWELD in case of spotwelds, and FEMSITE-ROBSCAN in case of Robscans. The Nastran or Permas format can be used



FEMSITE spotweld representation

#### **Benefits**

- The automation capabilities and powerful functionality of the Connection manager.
- Seamless communication between ANSA and FEMSITE.
- The available attributes for INCLUDEs.
- Support of bif/bof formats.

## Benefits of employing ANSA and META for fatigue analysis

By employing the tools of ANSA for fatigue analyses, numerous benefits can be realized that greatly facilitate the CAE processes for fatigue analyses including:

- The time reduction of post processing processes and the accuracy increase due to the Connection Manager.
- The ability for modeling for numerous solvers in one single environment.
- The powerful meshing capabilities and quality of ANSA.
- An augmented toolbox for durability analyses.
- The powerful and unique functionality of META that greatly reduces post- processing complexity and time duration through the offered automation capabilities.

For more information contact BETA CAE Systems. Email: <u>ansa@beta-cae.com</u>